
Work Experience Planning – Session 2



CONFIDENCE PURPOSE RESPECT

STARTER TASK

Answer these questions in your Life Skills book:

- 1, Why do schools want students to go out on Work Experience?
- 2, When is our Work Experience Week?
- 3, **How** do you organise your Work Experience (try to sum it up in a few bullet points)
- 4, When is the deadline for you to organise your placement?



1, Work Experience is important way for you to:

- Experience a **real workplace** for a week
- 'Try out' a particular type of job and see if it might suit you as a career in the future
- Have a chance to **develop 'soft skills,'** like team work, communication, organisation, etc.
- Gain valuable experience to put on your CV to impress future employers

In some cases, you may get a weekend or evening job out of it, or may make a valuable contact for a future apprenticeship course or similar.



- 2, Our Work Experience Week is **Monday 26th to Friday 30th June**.
- 3, To organise a placement you need to:
- Think about job sectors that interest you
- Reseach potential placement employers
- Contact the employers to secure a placement
- Record the placement details on your Unifrog account
- 4, The deadline for you to organise your placement is 28th February.



We've launched Work Experience with you in November on Enrichment Day 1

We're going to help you to identify placements that might suit you and build your confidence in approaching employers and securing a placement

So that we can ensure that you have the best placement organised by the 28th February deadline

PURPOSE

To help with this lesson, and when you go away to organise your placement, you're receiving this Student Help Sheet.

TASK: Put your name on the top where it says 'Name:

|--|

Work Experience – Student Help Sheet

Name:



Our Work Experience Week is Monday 26th to Friday 30th June 2023. This sheet is designed to help you think about what sort of placement might suit you, research placements in your area, contact employers to arrange a placement and record your placement details on Unifrog.

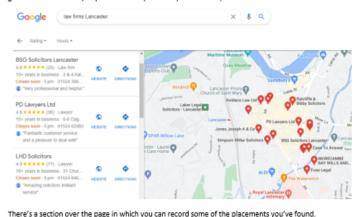
Thinking About Placements

The key to a good Work Experience placement is that it's useful to you. This means that it's something you have an interest in now or is linked to a career path you're thinking about in the future – hopefully it's both of these! So, think about the following:

- What are you interested in? If you like horse riding, could you work at an equestrian centre? If you like thinking about how things are planned or made, could you work with an architect or engineer? If you like sport could you work for one of the local sports clubs or teams?
- 2, What career would you like to have in the future? If you're thinking of a career in child care, could you work in a nursery or school? If you're thinking of a career in law could you work with one of the many local solicitor firms? If you're thinking of a career in construction could you work with one of the many local construction firms?

Researching Placements

Once you've made a list of your interests and possible career paths you need to get Googling! In the example below, I wrote 'law firms Lancaster' and got 21 results. From here you can click on the 'website' to find out more about each result. You can also get their contact details, such as address, phone number and email address. Knowing their address is important as you need to consider whether you can actually get there on time every day for the week (and how you'll do this!).



Contacting Employers

	OPTION 1	OPTION 2	OPTION 3
NAME			
ADDRESS			
TELEPHONE			
EMAIL			

Once you've identified potential placements you need to make contact. The best way to do this is to head into the business and ask to speak to the manager, however you could also telephone or send an email. Whichever way you do it, make sure you're polite! Here are the main things you need to say:

- . I'm a student from Carnforth High School
- We have a Work Experience Week from 26th-30th June this year
- . Would you be able to offer me a placement with your business for that week?
- If so, can I please get your name and email address (the <u>most important</u> bit!) so that the people
 organising Work Experience can contact you to confirm everything.

Recording Placement Details on Unifrog

Placement details must be recorded on Unifrog by 28th February. You were given your login details for Unifrog on Enrichment Day 1 and can log in here: https://www.unifrog.org/sign-in

Your username is your school email address and you created your own password. Select 'reset password' from the login screen and they will send an email to your school email address for this if needed.

From your Unifrog home page you need to click on the 'Placements' tool, which looks like this (below, left):



Film the information below Observation field frequences							
***************************************	Teamore						
	- partie						
* Placement coordinator	No For						
		acheed I sell oliegers side.	age to Test	tor solve sol	ter condition	tel que hacteurs p	on your
Name of placement framess / organization	ng Lemma	Stille Tradeory					
"Therefore the late.	26		(select		2633		

You then add the details to the form that appears (above, right).

After this, Unifrog will contact the employer to confirm they've agreed to take you and to check things such as insurance paperwork (which must be in place), they'll then contact your parents to make sure they agree to the placement, and finally they'll contact the school to confirm all of this. We can then finally 'sign off' on the placement for you. You can check the status of your application on Unifrog.

Good Luck

More help and support with Unifrog and recording your details can be found on our school website here: https://www.carnforthhigh.co.uk/school-life/careers/

Thinking About Placements

Work Experience – Student Help Sheet



Our Work Experience Week is **Monday 26**th **to Friday 30**th **June 2023**. This sheet is designed to help you **think** about what sort of placement might suit you, **research** placements in your area, **contact** employers to arrange a placement and **record** your placement details on Unifrog.

Thinking About Placements

The key to a good Work Experience placement is that it's useful to you. This means that it's something you have an **interest** in now or is linked to a **career path** you're thinking about in the future – hopefully it's both of these! So, think about the following:

- **1, What are you interested in?** If you like horse riding, could you work at an equestrian centre? If you like thinking about how things are planned or made, could you work with an architect or engineer? If you like sport could you work for one of the local sports clubs or teams?
- **2, What career would you like to have in the future?** If you're thinking of a career in child care, could you work in a nursery or school? If you're thinking of a career in law could you work with one of the many local solicitor firms? If you're thinking of a career in construction could you work with one of the many local construction firms?

LOOK AT THIS PART OF YOUR SHEET

TASK

Divide a page in your book into two columns, like the ones below.

You should probably use around half a page for this task.

My Career Ideas

TASK

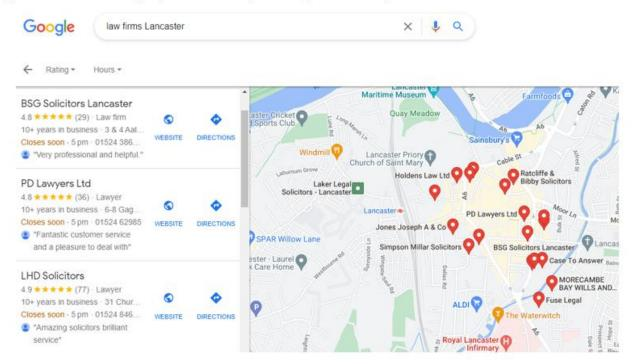
Complete the columns in your books with some ideas about your hobbies or interests in the first column and your ideas for potential careers in the second. Some examples have been added below.

My Interests	My Career Ideas
Football	Sports physio
Boxing	PE teacher
Xbox	Airline cabin crew
Travelling	Designing websites
Art	Mechanic
Fixing machines	

Researching Placements

Researching Placements

Once you've made a list of your interests and possible career paths you need to **get Googling**! In the example below, I wrote 'law firms Lancaster' and got 21 results. From here you can click on the 'website' to find out more about each result. You can also **get their contact details**, such as address, phone number and email address. Knowing their address is important as you need to consider whether you can actually get there on time every day for the week (and how you'll do this!).



LOOK AT THIS PART OF YOUR SHEET

In the previous example, the student considered several careers that they might be interested in.

Think about where you could get work experience in our local area in a job related to careers you're interested in.

If you can't think of a specific job or workplace there is a great way to solve this problem...



jobs related to travel in Lancaster



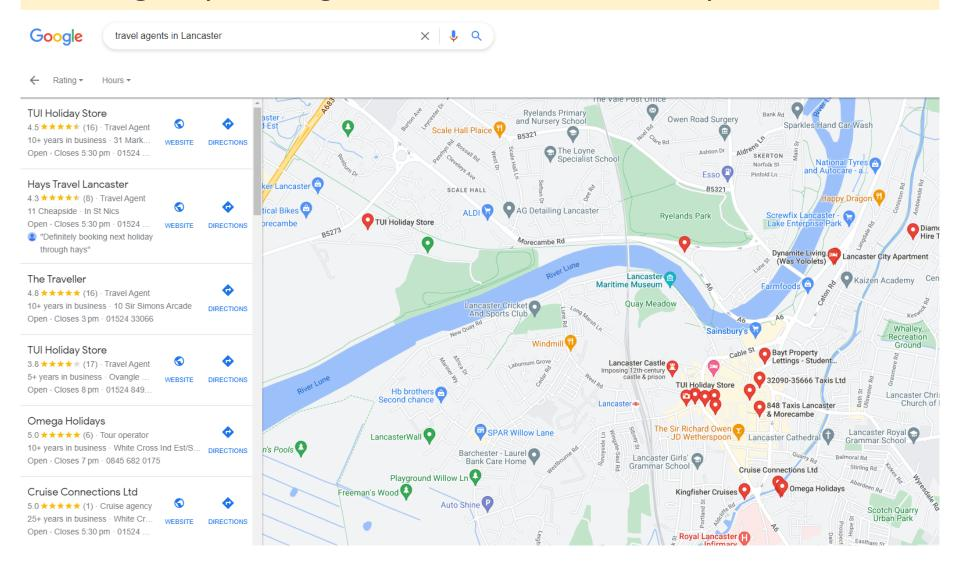




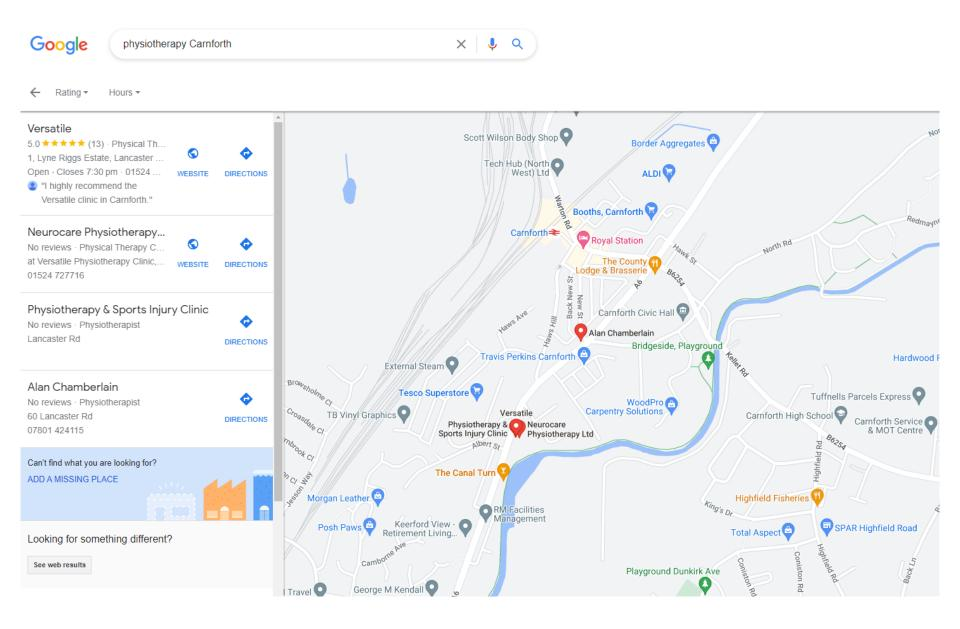
It's called 'Googling it' (other search engines are available).

You may have heard of it. ©

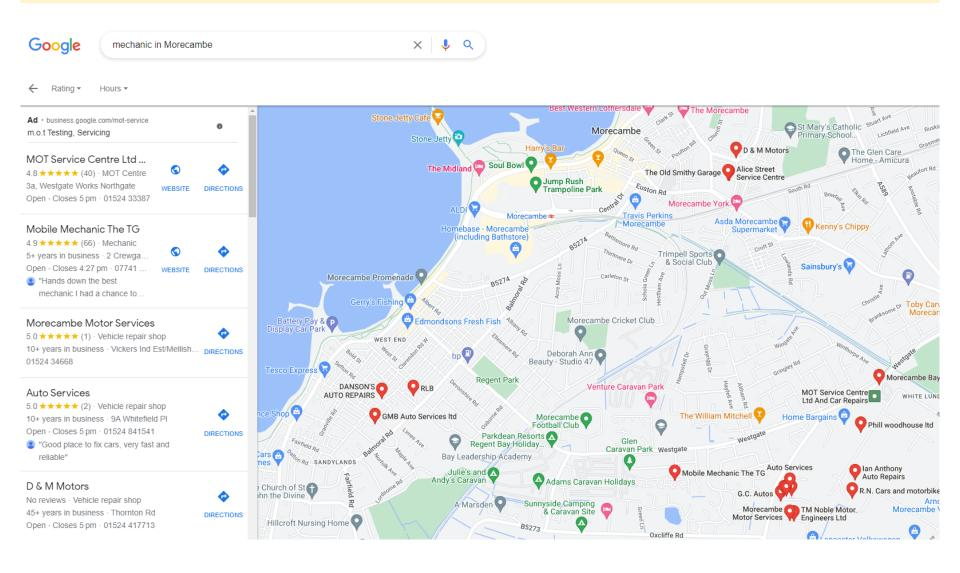
You obviously can't do work experience as airline cabin crew, but there are plenty of travel agents in Lancaster that would give you insight into the travel industry:



There are a few physiotherapists in Carnforth:



There are many mechanics in Morecambe:



TASK

- 1, Thinking about the jobs you put down in your 'My Career Ideas' column (or in 'My Interests' if you couldn't think of any careers) **start Googling for results of businesses in your area** (or that you could get to via bus, getting a lift, etc.) that you might want a placement at.
- 2, Make a list in your book of businesses that look interesting as a 'short list.'

My Career Ideas

Sports physio
PE teacher
Airline cabin crew
Designing websites
Mechanic



Short list:

- Omega Holidays, Lancaster
- Versatile Physiotherapy, Carnforth
- D&M Motors,
 Morecambe

Examples of businesses that took our students last year:

- Pouts and Crowns Hairdressers
- Tiny Treasures Nursery and Pre School
- Coastal Care Agency
- 3-1-5 Health Club
- The New Inn
- Bowerham Community Primary School
- Christ Church C of E School
- RAF Air Cadets RIAT Cadet Camp
- Wilson's Endowed CE School
- Yealand C of E Primary School
- Dolphinlee House
- St Wilfrid's C of E Primary School
- Arty Bird School for Art and Textiles
- Westgate County Primary School
- Edmundson Electrical Ltd
- Barnardo's Charity Shop
- Lancaster Christ Church C of E Primary School
- Bowland Equine Therapy
- Prestige Hair Salon
- Beverley Fisher Hairdressers
- Envision Training
- Kitty Brown Boutique

- Promotional Gods
- Uniform & Leisurewear Company
- Stable End Curios Ltd
- Bolton-le-Sands C of E School
- Victoria Sandwich Shop
- Guys N Dolls Hair Boutique
- S&S News Deliveries
- Mountain Stone Forge
- EDF Energy
- St Marys RC Primary School
- Clarkson Hirst Solicitors
- Pye Motors
- Burton Morewood School
- Torrisholme Community Primary School
- The Hair Spa
- Lakes Bistro
- Our Lady of Lourdes RC Primary School
- Bays Bikes
- Chris Bowker Ltd
- The Entertainer Toy Shop
- National Grid Compress
- Burch Tree Vets

Examples of businesses that took our students last year:

- Jo and Cass Hair & Beauty
- RJM Joinery and Installation Ltd
- St John's Hospice Shop
- SH & M Batty & Son
- Fraser House Business Hub
- Dennis Barnfield
- Lancaster House Hotel
- Bowerham Pharmacy
- Colin Briscoe Construction Ltd
- Greenshank Automotive
- AJAX MOTORS
- Brief Encounters
- Storth Machinery
- Morecambe Library
- CL and DL Malin Ltd
- Scope
- Longlands Hotel
- Lodge Quarry Garage
- Lancaster City Council Customer Service
- Slyne Pharmacists
- Shooting Stars
- Angles Hair

- York Bridge MOT Centre Ltd
- CJP Building & Contractors ltd
- Carnforth Community Primary School
- Frank Balassa Electrics
- Recycling Lives Metal and Waste Ltd
- Bay View Cars & Motorhomes
- Projection Property Services Construction
- Torrisholme Community Primary School
- English Lakes Ice Cream
- Johnny's Entertainments Soul Bowl
- Willow Lane Primary School
- The Lodge at Lancaster
- George Speight Ltd
- P M McGaffigan & Sons Limited
- Gregory Williams Butchers
- Adventure Motor Vehicles
- Woodcrest Garden Centre
- The Baked House
- Lancaster Escape Rooms
- Chloe's Beauty
- Overton St Helens C of E School

Contacting Employers

Contacting Employers

	OPTION 1	OPTION 2	OPTION 3
NAME			
ADDRESS			
TELEPHONE			
EMAIL			

Once you've identified potential placements you need to **make contact**. The *best* way to do this is to head into the business and ask to speak to the manager, however you could also telephone or send an email. Whichever way you do it, make sure you're **polite!** Here are the **main things you need to say**:

- I'm a student from Carnforth High School
- We have a Work Experience Week from 26th-30th June this year
- Would you be able to offer me a placement with your business for that week?
- If so, can I please get your name and email address (the <u>most important</u> bit!) so that the people
 organising Work Experience can contact you to confirm everything.

LOOK AT THIS PART OF YOUR SHEET

TASK

Pick the top business you like the look of from your short list and add them to your sheet like this:

	OPTION 1	OPTION 2	OPTION 3
NAME	Burch Tree Vets	The Traveller Travel Agents	
ADDRESS	39 Lancaster Road Carnforth LA5 9LD	10 Sir Simons Arcade Lancaster LA1 1JL	
TELEPHONE	01524 720002	01524 33066	
EMAIL	reception1@btvets.co.uk	Not available	

NOTE: Some
businesses will
not have a public
email address

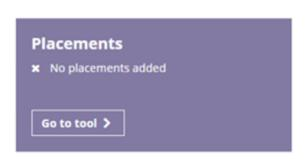
Recording Placement Details

Recording Placement Details on Unifrog

Placement details must be recorded on Unifrog by **28**th **February**. You were given your login details for Unifrog on Enrichment Day 1 and can log in here: https://www.unifrog.org/sign-in

Your username is your school email address and you created your own password. Select 'reset password' from the login screen and they will send an email to your school email address for this if needed.

From your Unifrog home page you need to click on the 'Placements' tool, which looks like this (below, left):





You then add the details to the form that appears (above, right).

After this, Unifrog will contact the employer to confirm they've agreed to take you and to check things such as insurance paperwork (which must be in place), they'll then contact your parents to make sure they agree to the placement, and finally they'll contact the school to confirm all of this. We can then finally 'sign off' on the placement for you. You can check the status of your application on Unifrog.

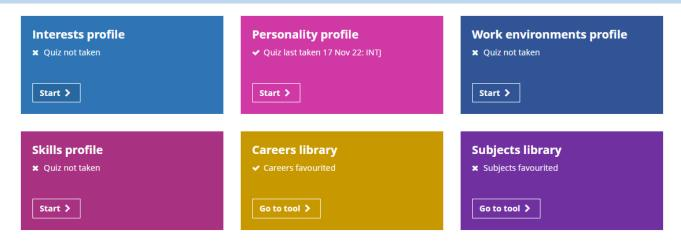


Spend the rest of the time available looking at **Unifrog**. Just Google 'Unifrog' to get to the login screen.

Your username is your school email address and you created your own password on Enrichment Day 1. If you've forgotten it, select 'reset password' from the login screen and they will send an email to your school email address for this if needed.

What to do:

- Use your sheet to make sure you know how to enter your placement details
 once you have them.
- Explore features like the quizzes ('profiles') and the Careers Library



Our school website also has an information area to support you and your parent/carer around Work Experience.

Just go to our website, then 'School Life' and then 'Careers.'

Here you can find important information, links to videos, and copies of important letters and the Student Help Sheet.

Work Experience

This year, all our Year 10 students will be out on Work Experience Week from Monday 26th June to Friday 30th June.

Students need to organise their own Work Experience placements and are supported in doing this through our Unifrog platform, as well as lessons on organising placements in November and January. The process involves:

- Students (with support from parents/carers) identify and make contact with potential employers
- Students enter the details of the employer that has agreed to take them on placement onto Unifrog
- Unifrog contact the employer to confirm that they have agreed to take the student and that the employer has relevant insurances in place
- Unifrog contacts the students' parent/carer to share the details of the placement and confirm that they agree to allow their child on the placement
- Unifrog contacts the school to confirm the placement once all the above confirmations have been received.

Below you can find all letters sent to parents about Work Experience this year (letter 1 explains how to add placement details to Unifrog) as well as the Student Help Sheet given to students in their January lesson.

DOCUMENT NAME	DOCUMENT UPDATED	DOCUMENT TYPE
Work Experience Process - Parent Letter 1 (November)	30 Nov 2022	.pdf
Work Experience – Student Help Sheet	16 Jan 2023	.pdf